

PROUDLY FROM SINGAPORE

#### FUND DESCRIPTION

Silverdale Fixed Maturity Fund 2025 is a diversified portfolio of short duration US dollar bonds, managed for fixed maturity and using ring-fenced leverage.

### FUND ADVANTAGES

- Fixed Maturity: May 2025
- No forex risk: US dollars only
- Short Duration
- Enhanced returns, non-recourse leverage
- Half-Yearly dividend distribution

### FUND INFORMATION

Fund ACRA Regn. No. MAS SRS No. Umbrella Fund Domicile Fund Currency Launch Date Maturity Date **NAV** Computation Subscription Redemption Management Fee **Dividend Frequency** Previous Dividend Date **Previous Dividend** 

Maturity Fund 2025 T20VC0123D-SF009 21XGIRS0235 Silverdale Fund VCC Singapore US Dollar 19 Mar 2021 23 May 2025^ Monthly (Friday) Daily Monthly (Monday) 0.50% p.a. Half-yearly 25 Mar 2022 US\$ 2.00 per share 30 Sep 2022 US\$ 2.00 per share^

19

45 %

11 %

Silverdale Fixed

### AT A GLANCE

ISIN

Next Dividend

Next Dividend Date

Net Assets (AUM) US\$ 13 million US\$ 20 million Net Loan **Gross Investments** US\$ 32 million Number of Securities **Investment Grade Securities** Max Single Security Exposure

# **FUND DETAILS**

SGXZ96456959 SILF25D SP **Bloomberg Code Initial Sales Charge** Up to 2% Exit Load NIL **Contingent Load** 5% before maturity<sup>!</sup>

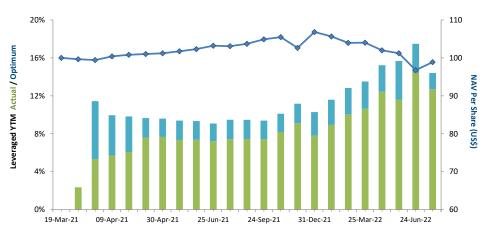


# Silverdale Fixed Maturity Fund 2025

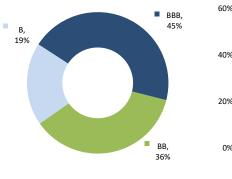
## 22nd Factsheet as at 29th July 2022

Silverdale Fixed Maturity Fund 2025 is a leveraged short duration bond fund maturing around 23rd May 2025. During the month ended 29th July 2022, the Fund NAV increased by 2.19% to US\$ 95.10 (Previous month: US\$ 93.07), with actual portfolio yield (post-leverage) of 12.70% p.a. (Previous month: 14.46% p.a.), and average duration of 2.26 years (Previous month: 2.37 years).

PORTFOLIO DASHBOARD	Accumulation NA	V US\$ 98.8881	Distribution N	AV US\$	95.1014
<b>PERFORMANCE</b> (net of fees)		FUND STATISTICS	5		
Year to Date	-7.44 %	Portfolio Yield to	Maturity	6.09	%
Trailing 1 month	2.19 %	Leveraged Yield t	o Maturity	12.70	%
Trailing 2 months	-2.32 %	Average Coupon		5.15	%
Trailing 3 months	-3.05 %	Average Duration		2.26	years
Trailing 6 months	-6.41 %	Total Dividend Pa	id	US\$ 4.00	
Since Inception	-1.11 %				



#### NAV and POST-LEVERAGE YTM (net of fees)



RATING PROFILE<sup>1</sup>



19%

1-2

12%

0-1

51%

2-3

18%

3-4

## FUND MANAGER

## Silverdale Capital Pte Ltd

Licensed and Regulated by Monetary Authority of Singapore (UEN# 200820921K)

8 Temasek Boulevard, #35-02 Suntec Tower-3, Singapore: 038988 • Tel: +65 6835 7130 • Email: IR@SilverdaleGroup.com



#### For Accredited and Institutional Investors Only



### FUND MANAGEMENT DETAILS

#### THE FUND

Silverdale Fixed Maturity Fund 2025 is the Sub-Fund of Silverdale Fund VCC (UEN#T20VC0123D), which is established as an umbrella fund under the Variable Capital Companies Act of Singapore.

#### **CUSTODIAN**

Standard Chartered Bank (Singapore) Ltd **DBS Bank Ltd** 

#### FUND ADMINISTRATOR

NAV Fund Services (Singapore) **Private Limited** 80 Robinson Road, #02-00 Singapore 068898 Tel: +65 6856 7605 Email: VCC@SilverdaleGroup.com

#### **RISK PROFILE**

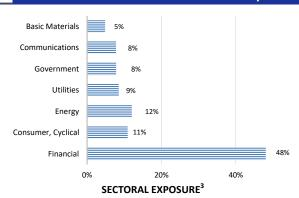
NAV per Share can go up or down and any capital invested in the fund may be at risk. The Fund uses leverage and derivatives for hedging or as part of its investment strategy which involve additional costs and risks. For further details, please refer to the Offering Documents.



BEST FUND PROVIDER INVESTMENT GRADE BOND

Silverdale Fixed Maturity Fund 2025

22nd Factsheet as at 29th July 2022



## PORTEOLIO HOLDINGS4

FORTFOLIO HOLDINGS			
Name	Weight %	Name	Weight %
Tata Motors Ltd	10.9 %	Abja Investment Co	4.9 %
Lamar Funding Ltd	8.5 %	Oman Gov Interntl Bond	4.7 %
Bank Bahrain & Kuwait	8.0 %	Manappuram Finance	3.4 %
Bharti Airtel Ltd	7.8 %	Kuwait Projects Co Spc L	3.1 %
Hsbc Holdings Plc	6.4 %	Oman Gov Interntl Bond	3.1 %
Petroleos Mexicanos	6.2 %	Rec Limited	3.0 %
Banco Bilbao Vizcaya Arg	6.0 %	Barclays Plc	3.0 %
Cash	5.9 %	Muthoot Finance Ltd	1.8 %
Petroleos Mexicanos	5.8 %	Lloyds Banking Group	1.7 %
Bank Muscat Saog	5.7 %	Total	100.0 %

#### PORTFOLIO UPDATE

During the month of July 2022, the Fund NAV increased by 2.19% as against decrease of 0.46% for the Bloomberg Barclays Emerging Market USD Corp and Quasi 1-3 Yr Index. The increase in NAV was led by Mexican, Britian, and Indian credits, while partly offset by Bahranian credits. Sectorally, Financial, Energy, and Government sectors were the key contributors; however, it was partly offset by mark-tomarket losses from interest-rate swaps (IRS) as market priced-in lower number of rate hikes.

#### HOW TO INVEST

Please ask your private bank/distributor to subscribe to Silverdale Fixed Maturity Fund 2025 as per terms of the Offering Documents (quoting the relevant ISIN). Should you seek any support, please Email the Fund Administrator at VCC@SilverdaleGroup.com, or Call the Fund Manager at +65 6835 7130

#### **FUND MANAGER**

## Silverdale Capital Pte Ltd

Licensed and Regulated by Monetary Authority of Singapore (UEN# 200820921K)

8 Temasek Boulevard, #35-02 Suntec Tower-3, Singapore: 038988 • Tel: +65 6835 7130 • Email: IR@SilverdaleGroup.com



#### **RISK FACTORS**

Interest Rate Risk: The increase (fall) in value of fixed income securities with fall (increase) in interest rate. Credit Risk: The ability of the issuer to redeem the bonds (or other securities) on maturity. Liquidity Risk: The ability to sell a bond before its redemption. Counterparty Risk: The risk due to failure of the counterparty dealt with. Country Risk: The investment strategy is subject to the risks relating to the geographical, political, economic and social issues of the country of the Issuer, and to a lesser extent that of United States. Leverage/Derivatives Risk: Disproportionately large change in value of securities due to relatively small change in determinant. Please read Section X, risk factors detailed in the Offering Documents before investing.

## DISCLAIMER

The above commentary does not provide a complete analysis of every material fact regarding the market, industry, security, portfolio or Silverdale Fixed Maturity Fund 2025 ("FMP25"). It is not a recommendation to buy or sell any security nor an investment advice. The portfolio holdings, opinions and information may change without notice and the actual results may differ from the said opinions and estimates. The contents of this document, including any narrative does not constitute an offer to sell or a solicitation of any offer to buy the units or shares in FMP25, or any other Sub-Fund or class of the of Silverdale Fund VCC or any of the funds managed or advised by Silverdale Capital Pte Ltd., and is strictly for information only. The distribution of the shares of the Fund may be restricted in certain jurisdictions. It is the responsibility of any person or persons in possession of this Factsheet to inform themselves of, and to observe any such restrictions, all applicable laws and regulations of any relevant jurisdiction, including of any applicable legal requirements, exchange control regulations and taxes in the countries of their respective citizenship, residence or domicile. Any subscription for units or shares must be made solely on the basis of the Silverdale Fund VCC's Private Placement Memorandum, Class Supplement of FMP25 and Subscription Documents (together "the Offering Documents"). Past performance is not an indicator of future performance. The Fund uses leverage and invests in financial derivative instruments. Please refer to the Offering Documents for Risk Factors. This document is written for the benefit of and being communicated only to Accredited Investors or Institutional Investors as defined under the Securities and Futures Act (Cap. 289) of Singapore. Nothing in this document is intended to constitute legal, tax, securities or investment advice or opinion regarding the appropriateness of any investment; or a solicitation for any product or service. Please seek opinion from independent professional adviser before taking any decision based on this document. The NAV performance is computed taking: 1 month = 4 weeks. 3 months = 13 weeks. 6 months = 26 weeks. 9 months = 39 weeks. and 1 Year = 52 weeks. (\*\*) Assuming to be Business Day: (^) Indicative; (^^) Based on Net Assets; (!) Minimum of US\$ 5,000; (1), (2), (3), & (4) Based on gross investments into securities. (1) Credit Rating is based on best of the three ratings (S&P/Moodys/Fitch); Fund Ranking source: Bloomberg's special report on Asia's Hedge Fund dated June 26, 2015;