Silverdale Fund SP-12

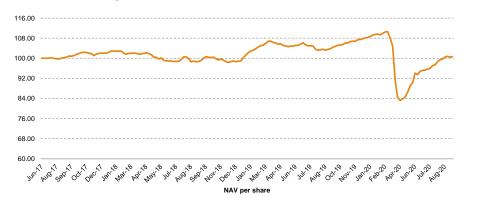
Communique as at 18th September 2020

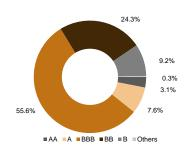
Silverdale Fund SP-12 is a diversified portfolio of primarily investment grade short duration US dollar bonds, actively managed for enhanced returns, using ring-fenced leverage. During the week ended 18th September 2020, the Fund NAV increased by 0.21% to US\$ 100.65 (Previous week: US\$ 100.44) taking leveraged YTM (actual) to 7.79% (Previous week: 8.05%) with duration of 1.58 years (Previous week: 1.61 years).

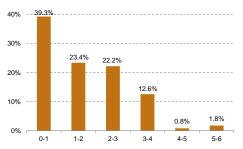
| Portfolio statistics | 1 Week | 1 Month | 3 Month | Since 17 Apr | 9 Month | 12 Month | Yr to Date | Since 23 Jun'17 |
|------------------------|--------|---------|---------|-----------------|---------|----------|------------|--------------------|
| Silverdale Fund SP-12* | 0.21% | 0.99% | 6.26% | 19.21% | -6.89% | -3.63% | -7.03% | 0.65% |
| Annualized: | 11.32% | 13.73% | 27.48% | 51.49% | -9.09% | -3.63% | -9.49% | 0.20% |
| | | | | | | | | (*) after all fees |

Portfolio update NAV US\$ 100.6480

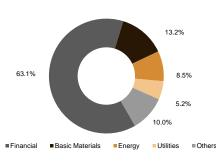
During the week ended 18th September 2020, the Fund continues to manage for its target duration adjusted returns and the details of which will be shared in the ensuing weeks.



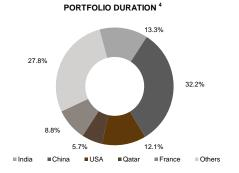




RATING PROFILE 3



SECTOR PROFILE 5



GEOGRAPHICAL EXPOSURE 6

Fund Manager

Silverdale Capital Pte Ltd

Regulated by Monetary Authority of Singapore (UEN# 200820921K) 8 Temasek Boulevard, #35-02 Suntec Tower-3, Singapore: 038988, Tel: +65 6835 7130, Email: ir@silverdalegroup.com

Silverdäle

Fund Management

Key features

Short duration (low interest rate risk)
Primarily Investment Grade
No forex risk (US dollars only)
Enhanced returns, using ring-fenced leverage

Fund information

Fund information Silverdale Fund SP-12 Domicile Cayman Islands Inception Date 23 Jun 2017 **NAV** Computation Weekly (Friday) 1 Subscription / Redemption Weekly (Tuesday) Class 12A KYG8135U2223 ISIN CUSIP G8135U222 Bloomberg Code SILV12A KY Equity Morningstar Security ID NA Management Fee 0.50% p.a.² Initial Sales Charge 1.00% Exit Load 0.25% Contingent Load NIL Perfomance Fee NII

Fund statistics

Portfolio Yield to Maturity 4.67% Levered YTM - Optimum 13.07% Levered YTM - Actual 7.79% Average Coupon 5.58% Average Duration 1.58 years Sharpe Ratio NA US\$ 71 million Gross Book 12 **Gross Investments** US\$ 49 million US\$ 27 million Net Assets








Silverdale Fund SP-12

| Holdings | % age ⁹ | Holdings | % age ⁹ |
|----------------------------|--------------------|----------------------------|--------------------|
| Prospect Capital 2023 | 7.9% | lifl Finance Ltd 2023 | 2.4% |
| Citadel Lp 2022 | 6.0% | Geely Automobile 2024 | 2.3% |
| Bnp Paribas 2022 | 5.8% | Esic Sukuk Ltd 2024 | 2.3% |
| Chang Developmen 2022 | 5.6% | Vedanta Resource 2022 | 2.2% |
| Qnb Finance Ltd 2021 | 5.6% | Country Garden H 2021 | 2.1% |
| Vedanta Resource 2021 | 5.4% | Ubs Group Ag 2024 | 2.0% |
| Gold Fields Orog 2024 | 5.0% | Shimao Group Hld 2022 | 2.0% |
| Samvardhana Moth 2021 | 4.8% | Country Garden H 2021 | 2.0% |
| Bayan Resources 2023 | 4.4% | Bnp Paribas 2021 | 2.0% |
| Transalta Corp 2022 | 4.2% | Ubs Group Ag 2021 | 1.9% |
| Credit Agricole 2024 | 4.2% | Shimao Group Hld 2020 | 1.9% |
| Ubs Ag Stamford 2022 | 4.2% | Chouzhou Intl In 2022 | 1.9% |
| Bnp Paribas 2024 | 4.1% | Zijin Intl Cap C 2021 | 1.9% |
| Dnb Bank Asa 2022 | 4.0% | Yuexiu Reit Mtn 2021 | 1.9% |
| Country Garden H 2020 | 4.0% | Chouzhou Intl In 2020 | 1.9% |
| Scenery Journey 2020 | 3.9% | Enn Clean Energy 2021 | 1.9% |
| Fufeng Group Ltd 2021 | 3.8% | Muthoot Finance 2023 | 1.9% |
| Cln - Reliance L+245 | 3.8% | Far East Horizon 2021 | 1.9% |
| Sunac China Hold 2021 | 3.8% | Gold Fields Orog 2020 | 1.6% |
| Huarong Finance 2022 | 3.8% | Lanzhou City Dev 2022 | 1.5% |
| At Securities Bv 2023 | 3.8% | Petroleos Mexica 2024 | 1.5% |
| Indusind Bank/Gi 2022 | 3.8% | Upl Corp Ltd 2025 | 1.5% |
| Qiib Senior Suku 2022 | 3.7% | Braskem Finance 2024 | 1.2% |
| Cln - Country Garden 5.35% | 3.7% | Rcn - 3M Libor 6.3% | 1.2% |
| Pt Adaro Indones 2024 | 3.7% | Mei Nian Investm 2021 | 1.1% |
| Binhai Investmen 2020 | 3.7% | Credito Real Sab 2022 | 1.1% |
| Cln - Dell L+285 | 3.6% | Others ¹⁰ | 5.6% |
| Citadel Lp 2026 | 3.2% | Loans | -81.3% |
| China Evergrande 2023 | 2.9% | Net Expenses ¹¹ | -0.3% |
| Manappuram Finan 2023 | 2.6% | Total | 100.0% |

Silverdäle



How to Invest

Please ask your private bank/distributor to subscribe to Silverdale Fund SP-12 as per terms of the Composite PPM. Should you seek any support, please: Call Fund Administrator at +230 2607 275 or Fund Management Company at +65 6835 7130 or Email: spc@silverdalegroup.com

Fund Manager

Silverdale Capital Pte Ltd

Regulated by Monetary Authority of Singapore (UEN# 200820921K) 8 Temasek Boulevard, #35-02 Suntec Tower-3, Singapore: 038988, Tel: +65 6835 7130, Email: ir@silverdalegroup.com

Fund Details

Silverdale Fund SP-12 is the segregated portfolio of Silverdale Fund SPC, a Cayman Islands Monetary Authority registered fund c/o Vistra (Cayman) Limited, P.O. Box 31119, Grand Pavilion 802 West Bay Road, Grand Cayman, KY1 - 1205, Cayman Islands Tel.: +230 260 7275 Fax: +230 464 3290 spc@silverdalegroup.com

Fund Administrator

Vistra (Mauritius) Limited
Regulated by Financial Services Commission
3rd Floor, 355 NeX, Rue du Savoir,
Cynercity, Ebene 72201, Mauritius
Tel.: +230 260 7275
Fax: +230 464 3290

spc@silverdalegroup.com

Interest Rate Risk: The increase (fall) in value of fixed income securities with fall (increase) in interest rate. Credit Risk: The ability of the issuer to redeem the bonds (or other securities) on maturity. Liquidity Risk: The ability to sell a bond before its redemption. Counterparty Risk: The risk due to failure of the counterparty dealt with. Country Risk: The investment strategy is subject to the risks relating to the geographical, political, economic and social issues of the country of the Issuer, and to a lesser extent that of United States. Leverage/Derivatives Risk: Disproportionately large change in value of securities due to relatively small change in determinant.

Disclaimer

The above commentary does not provide a complete analysis of every material fact regarding the market, industry, security, portfolio or the fund. It is not a recommendation to buy or sell any security nor an investment advice. The The above commentary does not provide a complete analysis of every material fact regarding the market, industry, security, portfolio or the fund. It is not a recommendation to buy or sell any security nor an investment advice. The portfolio holdings, opinions and information may change without notice. The contents of this document, including any narrative does not constitute an offer to sell or a solicitation of any other to buy the units or shares in Silverdale Pund SP-12, or any other segregated portfolio or Class of Silverdale Fund SPC or any of the funds managed or advised by Silverdale Capital Pte Itd., and is strictly for information only. Any subscription for units or shares must be made solely on the basis of the fund's private placement memorandum, class supplements, application form and appendices (together "the Composite PPM"). Past performance is not necessarily a guide to the future performance. Opinions and estimates contained in this document are subject to change without notice, and the actual results would differ from the said opinions and estimates. The Fund may use or invest in financial derivative instruments. Please refer to the Composite PPM for Risk Factors. This document is written for the benefit of and being communicated only to Accredited Investors or Institutional Investors as defined under the Securities and Futures Act (Cap. 289) of Singapore. The recipient should obtain opinion from independent professional adviser before making any decision based on this document. The NAV performance is computed taking: 1 month = 4 weeks, 3 months = 13 weeks, 6months = 26 weeks, 9 certification and the securities of the securities and Futures Act (Cap. 289) of Singapore. The recipient should obtain opinion from independent professional adviser before making any decision based on this document. The NAV performance is computed taking: 1 month = 4 weeks, 3 months = 13 weeks, 6months = 26 weeks, 9 certification and the securities of the securities and futures are securities. (S&P/Moodys/Fitch), with BIEM15's effective duration; "Medium" for 75% to 125%; "High" for above 125%. (9) Based on Net assets (AUM). (10) Holdings after first 56 have been clubbed as "Others:. (11) Estimated expenses, net of cash. (12) Gross Book is aggregation of Gross Investments and Loans (net of cash).