

FUND DESCRIPTION

Silverdale Fixed Income Fund is a diversified portfolio of primarily investment grade US dollar bonds that is actively managed for consistent returns.

- □ Investment grade (min 80%)
- ☐ Short duration (2-3 years)
- □ Low Volatility
- □ No forex risk (US dollars only)
- □ Quarterly dividend distribution

FUND INFORMATION

Fund Silverdale Fixed Income Fund ISIN MU0308S00058 Swiss Valor No. 22123988 SILV009 MP Equity Bloomberg Code 9 Sep 2010 Inception Date Launch Date 19 Aug 2013 Last Dividend Paid US\$ 0.8975

Last Dividend Date 27 Sep 2019 (3.50% pro rata) Next Dividend Date 27 Dec 2019 (3.50% pro rata)²

SUBSCRIPTION DETAILS

Minimum Subscription US\$ 100,000 **NAV Computation** Weekly Weekly Subscription Weekly Redemption 0.75% p.a. Management Fee

FUND MANAGEMENT DETAILS

THE FUND

Share Class-J of Sri Silverdale Opportunities Fund, a Mauritius based mutual fund, authorised and regulated by Financial Services Commission

INVESTMENT MANAGER

Sri Silverdale Capital Partners

Regulated by Financial Services Commission

INVESTMENT ADVISOR

Silverdale Capital Pte Ltd

Regulated by Monetary Authority of Singapore UEN# 200820921K

Standard Chartered Bank

FUND ADMINISTRATOR

Vistra (Mauritius) Limited

Regulated by Financial Services Commission

3rd Floor, 355 NEX, Rue du Savoir, Cybercity, Ebene, Mauritius

Tel.: +230 260 7275 Fax: +230 260 7001

Email: mauritius@silverdalegroup.com



For subscription & information, please Email: mauritius@silverdalegroup.com Or. Call: +65 6835 7130

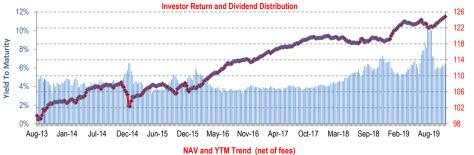
Silverdale Fixed Income Fund

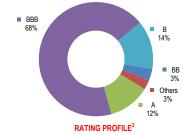
324th Weekly Communique as at 8th November 2019

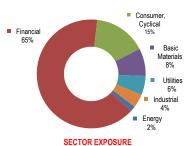
Silverdale Fixed Income Fund is actively managed for stable returns and quarterly distributions; the portfolio duration is kept low to manage interest rate risks and credit risks. During the week ended 8th November 2019, the Fund NAV appreciated by 0.22% to US\$ 102.97 (previous week: US\$ 102.75), with portfolio yield of 6.50% per annum (previous week: 6.11% p.a.) and average duration of 1.72 years (previous week: 1.63 years).

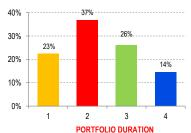
PORTFOLIO DAS	Growth NAV US\$*		124.8417		Ex-Dividend NAV US\$		102.9690			
Performance (net of fees)			Fund Statistics				Top Ho	oldings		
Year to Date		4.83 %		Yield to Maturity		%	Hsbc Holdings 2021		21	8.49 %
Trailing 1 month		0.79 %		Effective Duration		years	Bnp Paribas 2021			8.38 %
Trailing 3 months		2.34 %		Average Maturity		years	Dnb Bank Asa 2020			8.24 %
Trailing 6 months		1.57 %		Average Coupon		%	Huarong Finance 2022			8.17 %
Trailing 12 months		4.67 %		Sharpe Ratio (3 Year)†			At Securities 2023			8.17 %
Trailing 3 Years	3.12% p.a.		Total Dividend Paid**		US\$	19.8428	Samvardhana 2021			8.14 %
Since Inception	3.63% p.a.		(**) Since Inception				Cpi Property 2023			6.29 %
Period	2013*	2014	2015	2016	2017	2018	Dec'18 Qtr	Mar'19 Qtr	Jun'19 Qtr	Sep'19 Qtr
Dividend	1.0908	2.3483	3.0302	3.1050	3.1680	3.6071	0.8901	0.9160	0.9111	0.8975
Ex-Dividend Price	102.4604	101.0974	99.6221	103.3656	104.9778	100.8467	100.8467	103.7799	103.2166	101.6818
Investor Return	3.56%	1.69%	1.43%	7.06%	4.66%	-0.50%	-0.44%	3.82%	0.34%	-0.62%

*For Aug-Dec 2013











During the week ended 8th November 2019, Silverdale Fixed Income Fund maintained its conservative position.

The Fund continues to invest and book profit opportunistically for its target duration adjusted returns, details of which shall be shared in the communiques of ensuing weeks.

SUBSCRIPTION DETAILS

Subscription can be made only as per terms & conditions of the composite Private Placement Memorandum (including Class Supplement) which may be obtained free of cost from the Fund Administrator at mauritius@silverdalegroup.com

DISCLAIMER

The above commentary does not provide a complete analysis of every material fact regarding the market, industry, security, portfolio or the fund. It is not a recommendation to buy or sell any security nor an investment advice. The portfolio holdings, opinions and information may change without notice. The contents of this document, including any narrative does not constitute an offer to sell or a solicitation of any offer to buy the units or shares in Silverdale Fixed Income Fund or Silverdale Bond Fund or Silverdale India Equity Fund or any other Class of Sri Silverdale Opportunities Fund or any of the funds managed or advised by Sri Silverdale Capital Partners or by Silverdale Capital Pte Ltd., and is strictly for information only. Any application for units or shares must be made solely on the basis of the fund's private placement memorandum, class supplements, application form and appendices (together "the PPM"). Past performance is not necessarily a guide to the future performance. Opinions and estimates contained in this document are subject to change without notice, and the actual results would differ from the said opinions and estimates. Please refer to the PPM for Risk Factors. This document is written for the benefit of and being communicated only to expert investors as defined in Securities (Collective Investment Schemes and Closed-end Funds) Regulations 2008, issued under the Securities Act 2005 of Mauritius. The recipient should obtain opinion from independent professional adviser before making any decision based on this document. The NAV performance is computed taking: 1 month = 4 weeks, 3 months = 13 weeks, 6 months = 26 weeks, 9 months = 39 weeks and 12 months = 52 weeks. (*) Growth NAV includes returns on dividend, which more accurately reflects the return earned by investor; previously, Growth NAV was aggregation of lifetime dividend paid and ex-dividend NAV, without considering return earned by investor on dividend paid. (1) Initially the portfolio was launched as part of multi-assets fund with quarterly NAV. (2) Indicative. (3) Credit Rating is based on best of the three ratings (S&P/Moodys/Fitch); Rating exposure of less than 5% has been clubbed as "Others". (4) Country exposure of less than 5% has been clubbed into 'Others'. (†) Sharpe Ratio: Source Bloomberg.

