# <u>Silverdäle</u>

Fund Management

#### FUND DESCRIPTION

Silverdale Fixed Income Fund is a diversified portfolio of primarily investment grade US dollar bonds that is actively managed for consistent returns.

- Investment grade (min 80%)
- Short duration (2-3 years)
- Low Volatility
- □ No forex risk (US dollars only)
- Quarterly dividend distribution

# FUND INFORMATION

Fund	Silverdale Fixed Income Fund
ISIN	MU0308S00058
Swiss Valor No.	22123988
Bloomberg Code	SILV009 MP Equity
Inception Date <sup>1</sup>	9 Sep 2010
Launch Date	19 Aug 2013
Last Dividend Paid	US\$ 0.8975
Last Dividend Date	27 Sep 2019 (3.50% pro rata)
Next Dividend Date	27 Dec 2019 (3.50% pro rata) <sup>2</sup>

#### SUBSCRIPTION DETAILS

Minimum Subscription	US\$ 100,000
NAV Computation	Weekly
Subscription	Weekly
Redemption	Weekly
Management Fee	0.75% p.a.

# FUND MANAGEMENT DETAILS

#### THE FUND

Share Class-J of Sri Silverdale Opportunities Fund, a Mauritius based mutual fund, authorised and regulated by Financial Services Commission.

## INVESTMENT MANAGER

Sri Silverdale Capital Partners Regulated by Financial Services Commission

#### INVESTMENT ADVISOR

Silverdale Capital Pte Ltd Regulated by Monetary Authority of Singapore UEN# 200820921K

# BANKER

Standard Chartered Bank

# FUND ADMINISTRATOR

Vistra (Mauritius) Limited Regulated by Financial Services Commission 3rd Floor, 355 NEX, Rue du Savoir, Cybercity, Ebene, Mauritius Tel.: +230 260 7275 Fax: +230 260 7001 Email: mauritius@silverdalegroup.com

# SILVERDATE EBRATION TEN YEARS OF EXCELLENCE 2008-2018



## For subscription & information, please

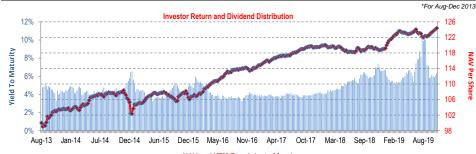
Email: mauritius@silverdalegroup.com Or, Call: +65 6835 7130

OI, Call. 405 0055 7150

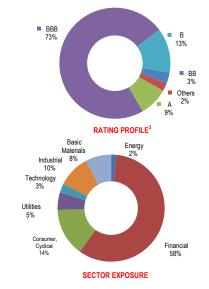
# Silverdale Fixed Income Fund 322nd Weekly Communique as at 25th October 2019

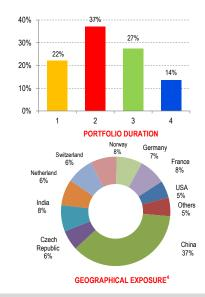
Silverdale Fixed Income Fund is actively managed for stable returns and quarterly distributions; the portfolio duration is kept low to manage interest rate risks and credit risks. During the week ended 25th October 2019, the Fund NAV appreciated by 0.19% to US\$ 102.60 (previous week: US\$ 102.40), with portfolio yield of 6.33% per annum (previous week: 6.09% p.a.) and average duration of 1.72 years (previous week: 1.62 years).

PORTFOLIO DASHBOARD		Growth NAV US\$*		1	124.3914		Ex-Dividend NAV US\$			
Performance (net of fees) Fund Statistics						Top Ho	oldings			
Year to Date		4.45 %	Yield to Maturity		6.33	%	Hsbc Holdings 2021			8.04 %
Trailing 1 month		0.90 %	Effective Duration		1.72	years	Bnp Paribas 2021			7.91 %
Trailing 3 months		1.14 %	Average Maturity		1.87	years	Dnb Bank Asa 2020			7.76 %
Trailing 6 months		0.96 %	Average Coupon		5.55	%	Samvardhana 2021			7.66 %
Trailing 12 months		4.38 %	Sharpe Ratio (3 Year) <sup>†</sup>		0.90		At Securities 2023			7.63 %
Trailing 3 Years	2.8	89% p.a.	Total Dividend Paid		US\$	19.8428	Huarong Finance 2022			7.63 %
Since Inception	3.	59% p.a.	( <sup>**</sup> ) Since Inception				Chang Development 2020			6.01 %
Period	2013*	2014	2015	2016	2017	2018	Dec'18 Qtr	Mar'19 Qtr	Jun'19 Qtr	Sep'19 Qtr
Dividend	1.0908	2.3483	3.0302	3.1050	3.1680	3.6071	0.8901	0.9160	0.9111	0.8975
<b>Ex-Dividend Price</b>	102.4604	101.0974	99.6221	103.3656	104.9778	100.8467	100.8467	103.7799	103.2166	101.6818
Investor Return	3.56%	1.69%	1.43%	7.06%	4.66%	-0.50%	-0.44%	3.82%	0.34%	-0.62%









#### PORTFOLIO UPDATE

During the week ended 25th October 2019, Silverdale Fixed Income Fund maintained its conservative position.

The Fund continues to invest and book profit opportunistically for its target duration adjusted returns, details of which shall be shared in the communiques of ensuing weeks.

#### SUBSCRIPTION DETAILS

Subscription can be made only as per terms & conditions of the composite Private Placement Memorandum (including Class Supplement) which may be obtained free of cost from the Fund Administrator at mauritius@silverdalegroup.com

#### DISCLAIMER

The above commentary does not provide a complete analysis of every material fact regarding the market, industry, security, portfolio or the fund. It is not a recommendation to buy or sell any security nor an investment advice. The portfolio holdings, opinions and information may change without notice. The contents of this document, including any narrative does not constitute an offer to sell or a solicitation of any offer to buy the units or shares in Silverdale Dopt fund or Silverdale Boad Fund or Silverdale India Equity Fund or any other Class of Sri Silverdale Opportunities Fund or any of the funds managed or advised by Sri Silverdale Capital Partners or by Silverdale Capital Pte Ltd., and is strictly for information only. Any application for units or shares must be made solely on the basis of the fund's private placement memorandum, class supplements, application form and appendices (together "the PPM"). Past performance is not necessarily a guide to the future performance. Opinions and estimates contained in this document are subject to change without notice, and the actual results would differ from the said opinions and estimates. Please refer to the PPM for Risk Factors. This document is for the benefit of and being communicated only to expert investors as defined in Securities (Collective Investment Schemes and Closed-end Funds) Regulations 2008, issued under the Securities Act 2005 of Mauritius. The recipient should obtain opinion from independent professional adviser before making any decision based on this document. The NAV performance is computed taking: 1 month = 4 weeks, 3 months = 13 weeks, 6 months = 26 weeks, 9 months = 39 weeks and 12 months = 52 weeks. (\*) Growth NAV includes returns on dividend, which more accurately reflects the return earned by investor; previously, Growth NAV was aggregation of lifetime dividend paid and ex-dividend NAV, without considering return earned by investor on dividend, (1) Initially the portfolio was launched as part of multi-assets fund with quarterly NAV. (2)



