

ingenious engineering

FUND DESCRIPTION

Silverdale Bond Fund is a diversified portfolio of primarily investment grade short duration US dollar bonds, actively managed for enhanced returns, using ring-fenced leverage.

FUND ADVANTAGES

- ☐ Quality Assets: Investment Grade (min 75%)
- ☐ Short duration (2-3 years)
- □ No forex risk (US dollars only)
- ☐ Enhanced returns, non-recourse leverage
- Quarterly dividend distribution

FUND INFORMATION

Silverdale Fund SP-1 Fund **Fund Type** Segregated Portfolio Co Domicile Cayman Islands **Fund Currency US** Dollar 9 Sep 2010 Inception Date Weekly NAV Launch Date 4 Oct 2013 Cayman Launch Date 8 May 2015 Weekly (Friday)** **NAV Computation** Weekly (Monday)** Subscription/Redemption Management Fee 0.50% p.a.^^ US\$ 2.10 per share[†] Next Quarterly Dividend Next Dividend Date 27 Sep 2019 Trailing 12 mth Dividend US\$ 8.20 per share Sales Registration Singapore, Taiwan, United Kingdom and

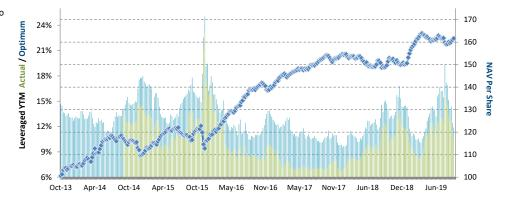
TEN YEARS OF EXCELLENCE

Silverdale Bond Fund

312th Weekly Factsheet as at 20th September 2019

Silverdale Bond Fund generates enhanced investor returns by clever use of asset-level leverage, while actively managing the portfolio duration. During the week ended 20th September 2019 the Fund NAV appreciated by 0.44% to US\$ 125.62 (previous week: US\$ 125.07), with actual portfolio yield (post-leverage) of 10.57% per annum (previous week: 11.36% p.a.), and average duration of 1.59 years (previous week: 1.58 years).

PORTFOLIO DASHBOARD	Growth NAV US\$*	161.6410 Ex-Dividen	d NAV US\$	125.6221
PERFORMANCE (net of fees)		FUND STATISTICS		
Year to Date	7.45 %	Portfolio Yield to Maturity	5.89	%
Trailing 1 month	1.00 %	Leveraged YTM - Actual	10.57	%
Trailing 3 months	-0.08 %	Leveraged YTM - Optimum	11.87	%
Trailing 12 months	6.74 %	Average Coupon	5.48	%
Trailing 3 years	4.99 % p.a.	Average Duration	1.59	years
Trailing 5 years	6.86 % p.a.	Total Dividend Paid	US\$ 31.77	
Since 4 Oct 2013	8.28 % p.a.	Sharpe Ratio (3 year) **	0.99	



NAV and post-leverage YTM (net of fees)

Period	Oct'13-Dec'13	2014	2015	2016	2017	2018	Jul'18-Sep'18	Oct'18-Dec'18	Jan'19-Mar'19	Apr'19-Jun'19
Dividend	-	-	4.47	7.30	7.80	8.00	2.00	2.00	2.10	2.10
Ex-Dividend Price	104.6428	110.3573	112.6058	127.9435	131.6822	120.7821	124.7965	120.7821	129.4537	126.5964
Return to Investor	4.06%	5.46%	6.09%	20.10%	9.02%	-2.20%	2.54%	-1.61%	8.92%	-0.58%

AT A GLANCE

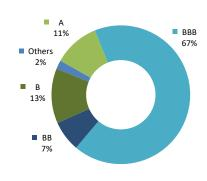
Gross Investments	US\$ 465	million
Net Assets (AUM)	US\$ 186	million
Net Loan	US\$ 276	million
Gross Book ⁶	US\$ 741	million
Investment Grade Bonds	79.21	%
Number of Securities	120	
Max Single Security Exposure	2.88	%
Number of Countries	21	
Max Single Country Exposure	26.55	%

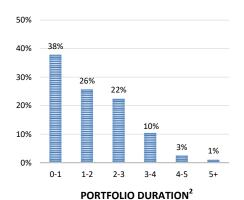
SHARE CLASS AVAILABLE

SHARE CLASS	ISIN
Silverdale Fund SP1A	KYG8135U1076
Silverdale Fund SP1B	KYG8135U1159
Silverdale Fund SP1C	KYG8135U2066
Silverdale Fund SP1D	KYG8135U2306
Silverdale Fund SP1F	KVG8135112488

Silverdale Fund SP1F KYG8135U2553 Silverdale Fund SP1K KYG8135U2975

Investor Return and Dividend Distributions





RATING PROFILE¹

FUND MANAGER

Silverdale Capital Pte Ltd

Regulated by Monetary Authority of Singapore (UEN# 200820921K)

8 Temasek Boulevard, #35-02 Suntec Tower-3, Singapore: 038988, Tel: +65 6835 7130 Email: ir@silverdalegroup.com















ingenious engineering

TOP 10 HOLDINGS ³	% age
Country Garden 2020	2.88 %
Dnb Bank Asa 2020	2.79 %
Citadel Lp 2022	2.69 %
Petroleos Mexicano 2021	2.66 %
Credit Agricole 2019	2.59 %
Braskem Finance 2022	2.41 %
Turkiye Halk Bankasi 2020	2.32 %
Indusind Bank 2022	2.30 %
Huarong Finance 2022	2.19 %
Bnp Paribas 2024	2.11 %

FUND MANAGEMENT DETAILS THE FUND

Silverdale Bond Fund

is the segregated portfolio-1 (SP-1) of Silverdale Fund SPC, a Cayman Islands domiciled mutual fund, registered with Cayman Islands Monetary Authority

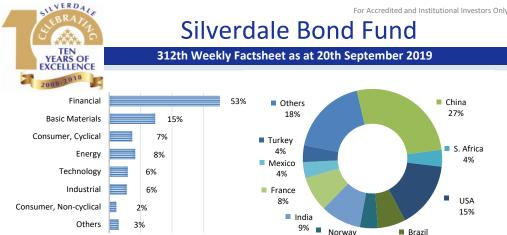
FUND ADMINISTRATOR

Vistra (Mauritius) Limited

Regulated by Financial Services Commission 3rd Floor, 355 NEX, Rue du Savoir, Cybercity Ebene. Mauritius

Tel.: +230 260 7275 Fax: +230 260 7001

Email: spc@silverdalegroup.com



10% SECTORAL EXPOSURE

20%

30%

GEOGRAPHICAL EXPOSURE5

During the week ended 20th September 2019, we sold Jabil Inc and Tewoo Group bonds while we purchased Ahli Bank QSC (-/A2/-), and UBS (BB/Ba1/BBB-) bonds. Further we also received proceeds from tender/early call of Seagate and Sino Ocean bonds

Ahli Bank QSC (Mkt Cap: US\$ 2.2bn) is Qatar based bank owned circa 48% by Qatar Investment Authority. As at 30th June 2019, it reported total assets of US\$ 11.5bn and book value of equity at US\$ 1.5bn. It reported net interest margin at 1.82%, non-performing loans at 1.72% and provision coverage ratio of 135%. Further it reported total capital adequacy ratio of 17.3%

UBS (Mkt Cap: US\$ 44bn) is the largest Wealth Manager in the world with invested assets of US\$ 2.5tn. As of June 2019, it reported total assets at US\$ 969bn, Common Equity Tier-1 Capital ratio at 13.3%.

RISK PROFILE

NAV Per Share can go up as well as down and any capital invested in the fund may be at risk. The Fund uses leverage and derivatives for hedging or as part of its investment strategy which involve additional costs and risks. For further details, please refer to the Composite PPM.

DIVIDEND UPDATE

The Fund is likely to declare Eighteenth Quarterly Dividend of circa US\$2.10 per share on the shares held on Friday, 27th September 2019 (Dividend Record Date). All subscriptions received on or before 20th September 2019 shall be eligible for

HOW TO INVEST

Please ask your private bank/distributor to subscribe to Silverdale Bond Fund as per terms of the Composite PPM (quoting the relevant ISIN). Should you seek any support, please: Call Fund Administrator at +230 2607 275, or Fund Management Company at +65 6835 7130 or Email: spc@silverdalegroup.com

FUND MANAGER

Silverdale Capital Pte Ltd

Regulated by Monetary Authority of Singapore (UEN# 200820921K)

8 Temasek Boulevard, #35-02 Suntec Tower-3, Singapore: 038988, * Tel: +65 6835 7130 * Email: ir@silverdalegroup.com













RISK FACTORS

Interest Rate Risk: The increase (fall) in value of fixed income securities with fall (increase) in interest rate. Credit Risk: The ability of the issuer to redeem the bonds (or other securities) on maturity. Liquidity Risk: The ability to sell a bond before its redemption. Counterparty Risk: The risk due to failure of the counterparty dealt with. Country Risk: The investment strategy is subject to the risks relating to the geographical, political, economic and social issues of the country of the Issuer, and to a lesser extent that of United States. Leverage/Derivatives Risk: Disproportionately large change in value of securities due to relatively small change in determinant.

DISCLAIMER

The above commentary does not provide a complete analysis of every material fact regarding the market, industry, security, portfolio or the fund. It is not a recommendation to buy or sell any security nor an investment advice. The portfolio holdings, opinions and information may change without notice. The contents of this document, including any narrative does not constitute an offer to sell or a solicitation of any offer to buy the units or shares in Silverdale Bond Fund (or Silverdale Fund SP-1), or any other segregated portfolio or Class of Silverdale Fund SPC or any of the funds managed or advised by Silverdale Capital Pte Ltd., and is strictly for information only. Any subscription for units or shares must be made solely on the basis of the fund's private placement memorandum, class supplements, application form and appendices (together "the Composite PPM"). Past performance is not an indicator of future performance. Opinions and estimates contained in this document are subject to change without notice, and the actual results would differ from the said opinions and estimates. The Fund uses/invests in financial derivative instruments. Please refer to the Composite PPM for Risk Factors. This document is written for the benefit of and being communicated only to Accredited Investors or Institutional Investors as defined under the Securities and Futures Act (Cap. 289) of Singapore or any similarly defined investor in any other securities legislation. The recipient should obtain opinion from independent professional adviser before making any decision based on this document. The NAV performance is computed taking: 1 month = 4 weeks, 3 months = 13 weeks, 6 months = 26 weeks, 9 months = 39 weeks, 12 months = 52 weeks, 3 years = 156 weeks and 5 years = 260 weeks, NAV prior to 8 May 2015 is based on NAV of underlying fund (Class E of Sri Silverdale Opportunities Fund). Payment of Dividend results in equivalent amount of drop in the NAV of the Fund. (*) Growth NAV includes returns on dividend, which more accurately reflects the return earned by investor; previously, Growth NAV was aggregation of lifetime dividend paid and ex-dividend NAV, without considering return earned by investor on dividend paid. (**) Assuming to be Business Day. (#) Indicative. (†) Initially launched a multi-assets fund with quarterly NAV. (1), (2), (3), (4) & (5) Based on gross investments into securities. (1) Credit Rating is based on best of the three ratings (S&P/Moodys/Fitch); Rating exposure of less than 4% has been clubbed as "Others". (4) Sector exposure of less than 5% has been clubbed as 'Others'. (5) Country exposure of less than 3.5% has been clubbed as 'Others'. (6) Gross Book is aggregation of Gross Investments and Loans (net of cash). (^^) Based on Gross Assets. Ranking source: Bloomberg's special report on Asia's Hedge Fund dated June 26, 2015; category: Multi Strategy. (++) Sharpe Ratio: Source Bloomberg.