Ex-Dividend NAV US\$

# Silverdäle

#### **Fund Management**

#### **FUND DESCRIPTION**

Silverdale Fixed Income Fund is a diversified portfolio of primarily investment grade US dollar bonds that is actively managed for consistent returns.

- □ Investment grade (min 80%)
- ☐ Short duration (2-3 years)
- □ Low Volatility
- □ No forex risk (US dollars only)
- □ Quarterly dividend distribution

#### **FUND INFORMATION**

Last Dividend Paid

Fund Silverdale Fixed Income Fund

ISIN MU0308S00058 Swiss Valor No. 22123988

Bloomberg Code SILV009 MP Equity Inception Date<sup>1</sup> 9 Sep 2010 Launch Date 19 Aug 2013

Next Dividend Date 29 Mar 2019 (3.50% pro rata)<sup>2</sup>
Last Dividend Date 28 Dec 2018 (3.50% pro rata)

US\$ 0.8901

#### SUBSCRIPTION DETAILS

Minimum Subscription US\$ 100,000
NAV Computation Weekly
Subscription Weekly
Redemption Weekly
Management Fee 0.75% p.a.

#### **FUND MANAGEMENT DETAILS**

#### THE FUND

Share Class-J of Sri Silverdale Opportunities Fund, a Mauritius based mutual fund, authorised and regulated by Financial Services Commission.

#### **INVESTMENT MANAGER**

#### **Sri Silverdale Capital Partners**

Regulated by Financial Services Commission

#### INVESTMENT ADVISOR

### Silverdale Capital Pte Ltd

Regulated by Monetary Authority of Singapore UEN# 200820921K

# BANKER

Standard Chartered Bank

# **FUND ADMINISTRATOR**

# Vistra (Mauritius) Limited

Regulated by Financial Services Commission

3rd Floor, 355 NEX, Rue du Savoir,

Cybercity, Ebene, Mauritius **Tel.:** +230 260 7275 **Fax:** +230 464 3290

Email: mauritius@silverdalegroup.com



For subscription & information, please Email: mauritius@silverdalegroup.com Or, Call: +65 6835 7130

# Silverdale Fixed Income Fund

# Communique as at 11th January 2019

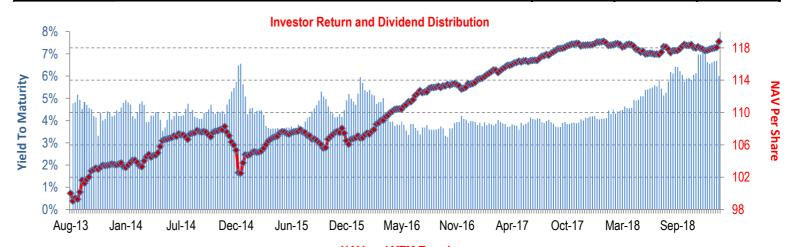
Silverdale Fixed Income Fund is actively managed for stable returns and quarterly distributions; the portfolio duration is kept low to manage interest rate risks and credit risks. During the week ended 11th January 2019, the Fund NAV increased by 0.71% to US\$ 101.63 (previous week: US\$ 100.92), with portfolio yield of 6.00% per annum (previous week: 6.68% p.a.), and average duration of 1.83 years (previous week: 1.98 years).

118.7519

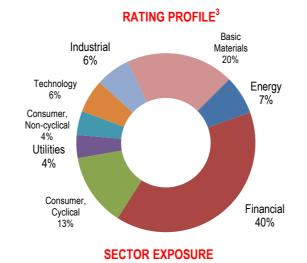
**Growth NAV US\$** 

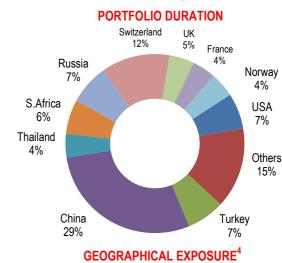
Performance (net of fees)		Fund Statistics			Top Holdings		
Year to Date	0.7804 %	Yield to Maturity	6.00	%	Fixed Deposit	7.91 %	
Trailing 1 month	0.9238 %	Effective Duration	1.83	years	Credit Suisse Ag 2023	4.72 %	
Trailing 3 months	0.4614 %	Average Maturity	2.03	years	Alrosa Finance 2020	4.67 %	
Trailing 6 months	1.5604 %	Average Coupon	5.09	%	Hsbc Holdings 2021	4.61 %	
Trailing 12 months	0.0457 %	Sharpe Ratio (3 Year)†	2.02		Anglogold 2022	4.54 %	
Trailing 3 Years	3.84% p.a.	Total Dividend Paid**	US\$	17.1182	Dnb Bank Asa 2020	4.52 %	
Since Inception	3.23% p.a.	(**) Since Inception			Yapi Ve Kredi 2019	4.38 %	

Period	Aug'13-Dec'13	2014	2015	2016	2017	Jan'18-Mar'18	Apr'18-Jun'18	Jul'18-Sep'18	Oct'18-Dec'18
Dividend	1.0908	3.1171	3.0302	3.1050	3.1680	0.9159	0.8992	0.9019	0.8901
<b>Ex-Dividend Price</b>	102.4604	101.0974	99.6221	103.3656	104.9778	103.7589	101.8767	102.1824	100.8467
Investor Return	3.55%	1.71%	1.54%	6.87%	4.62%	-0.29%	-0.95%	1.19%	-0.44%



#### NAV and YTM Trend





# **PORTFOLIO UPDATE**

**PORTFOLIO DASHBOARD** 

During the week ended 11th January 2019, we purchased Tianjin Construction (BBB+/-/A) bonds.

Tianjin Construction is an integrated city infrastructure service provider into development and maintenance of municipal roads and bridges (~25% of FY17 revenue), urban development (~34%), water and utilities (~13%), metro and rail transit (~5%). As a core functional public sector entity in Tianjin, it has received significant government support in the form of ongoing capital injections, subsidies and other government services. With total assets exceeding US\$ 110 bn, it is one of the largest infrastructure companies in China and the only infrastructure investment owned by the Tianjin Municipality and supervised by the Tianjin SASAC.







# **SUBSCRIPTION DETAILS**

Subscription can be made only as per terms & conditions of the composite Private Placement Memorandum (including Class Supplement) which may be obtained free of cost from the Fund Administrator at mauritius@silverdalegroup.com

# DISCLAIMER

The above commentary does not provide a complete analysis of every material fact regarding the market, industry, security, portfolio or the fund. It is not a recommendation to buy or sell any security nor an investment advice. The portfolio holdings, opinions and information may change without notice. The contents of this document, including any narrative does not constitute an offer to sell or a solicitation of any offer to buy the units or shares in Silverdale Fixed Income Fund or Silverdale Bond Fund or Silverdale India Equity Fund or any other Class of Sri Silverdale Opportunities Fund or any of the funds managed or advised by Sri Silverdale Capital Partners or by Silverdale Capital Pte Ltd., and is strictly for information only. Any application for units or shares must be made solely on the basis of the fund's private placement memorandum, class supplements, application form and appendices (together "the PPM"). Past performance is not necessarily a guide to the future performance. Opinions and estimates contained in this document are subject to change without notice, and the actual results would differ from the said opinions and estimates. Please refer to the PPM for Risk Factors. This document is written for the benefit of and being communicated only to expert investors as defined in Securities (Collective Investment Schemes and Closed-end Funds) Regulations 2008, issued under the Securities Act 2005 of Mauritius. The recipient should obtain opinion from independent professional adviser before making any decision based on this document. The NAV performance is computed taking: 1 month = 4 weeks, 3 months = 13 weeks, 6 months = 26 weeks, 9 months = 39 weeks and 12 months = 52 weeks. (1) Initially the portfolio was launched as part of multi-assets fund with quarterly NAV. (2) Indicative. (3) Credit Rating is based on best of the three ratings (S&P/Moodys/Fitch). (4) Country exposure of less than 5%has been clubbed into 'Others'. (†) Sharpe Ratio: Source Bloomberg.

