Ex-Dividend NAV US\$

100.9177



Fund Management

FUND DESCRIPTION

Silverdale Fixed Income Fund is a diversified portfolio of primarily investment grade US dollar bonds that is actively managed for consistent returns.

- ☐ Investment grade (min 80%)
- ☐ Short duration (2-3 years)
- □ Low Volatility
- ☐ No forex risk (US dollars only)
- ☐ Quarterly dividend distribution

FUND INFORMATION

Fund Silverdale Fixed Income Fund

ISIN MU0308S00058
Swiss Valor No. 22123988
Bloomberg Code SILV009 MP Equity
Inception Date 9 Sep 2010
Launch Date 19 Aug 2013
Last Dividend Paid US\$ 0.8901

Next Dividend Date 29 Mar 2019 (3.50% pro rata)² Last Dividend Date 28 Dec 2018 (3.50% pro rata)

SUBSCRIPTION DETAILS

Minimum Subscription US\$ 100,000
NAV Computation Weekly
Subscription Weekly
Redemption Weekly
Management Fee 0.75% p.a.

FUND MANAGEMENT DETAILS

THE FUND

Share Class-J of Sri Silverdale Opportunities Fund, a Mauritius based mutual fund, authorised and regulated by Financial Services Commission.

INVESTMENT MANAGER

Sri Silverdale Capital Partners

Regulated by Financial Services Commission

INVESTMENT ADVISOR

Silverdale Capital Pte Ltd

Regulated by Monetary Authority of Singapore UEN# 200820921K

BANKER

Standard Chartered Bank

FUND ADMINISTRATOR

Vistra (Mauritius) Limited

Regulated by Financial Services Commission

3rd Floor, 355 NEX, Rue du Savoir, Cybercity, Ebene, Mauritius Tel.: +230 260 7275 Fax: +230 464 3290

Email: mauritius@silverdalegroup.com



For subscription & information, please Email: mauritius@silverdalegroup.com Or. Call: +65 6835 7130 Silverdale Fixed Income Fund

Communique as at 4th January 2019

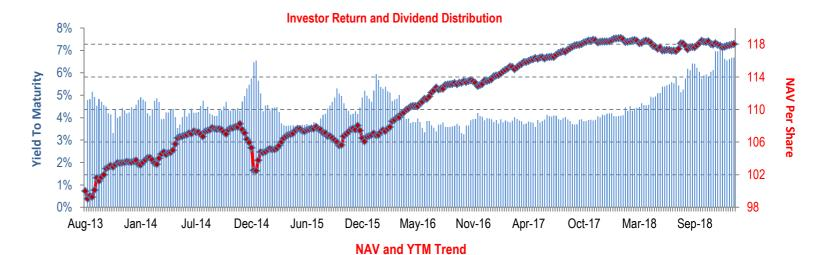
Silverdale Fixed Income Fund is actively managed for stable returns and quarterly distributions; the portfolio duration is kept low to manage interest rate risks and credit risks. During the week ended 4th January 2019, the Fund NAV increased by 0.07% to US\$ 100.92 (previous week: US\$ 100.85), with portfolio yield of 6.68% per annum (previous week: 6.67% p.a.), and average duration of 1.98 years (previous week: 2.00 years).

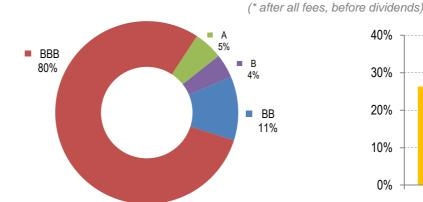
118.0359

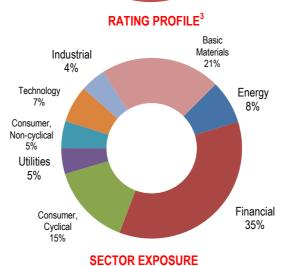
Growth NAV US\$

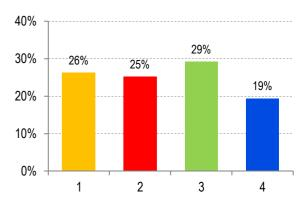
Performance (net of fees)		Fund Statistics		Top Holdings	Top Holdings		
Year to Date	0.0704 %	Yield to Maturity	6.68 %	Credit Suisse Ag 2023	5.09 %		
Trailing 1 month	0.3439 %	Effective Duration	1.98 years	Alrosa Finance 2020	5.08 %		
Trailing 3 months	-0.2469 %	Average Maturity	2.20 years	Hsbc Holdings 2021	4.91 %		
Trailing 6 months	0.7831 %	Average Coupon	5.39 %	Anglogold 2022	4.91 %		
Trailing 12 months	-0.6134 %	Sharpe Ratio (3 Year) [†]	2.05	Dnb Bank Asa 2020	4.85 %		
Trailing 3 Years	3.53% p.a.	Total Dividend Paid**	US\$ 17.1182	2 Yapi Ve Kredi 2019	4.75 %		
Since Inception	3.13% p.a.	(**) Since Inception		Pttep Treasury 2019	4.75 %		

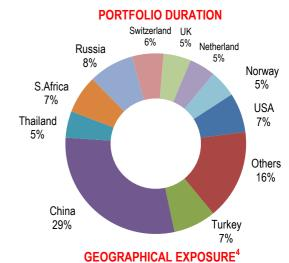
Period	Aug'13-Dec'13	2014	2015	2016	2017	Jan'18-Mar'18	Apr'18-Jun'18	Jul'18-Sep'18	Oct'18-Dec'18
Dividend	1.0908	3.1171	3.0302	3.1050	3.1680	0.9159	0.8992	0.9019	0.8901
Ex-Dividend Price	102.4604	101.0974	99.6221	103.3656	104.9778	103.7589	101.8767	102.1824	100.8467
Investor Return	3.55%	1.71%	1.54%	6.87%	4.62%	-0.29%	-0.95%	1.19%	-0.44%











PORTFOLIO UPDATE

PORTFOLIO DASHBOARD

During the week ended 4th January 2019, Silverdale Fixed Income Fund maintained its conservative position.

The Fund continues to invest and book profit opportunistically for its target duration adjusted returns, details of which shall be shared in the communiques of ensuing weeks.







SUBSCRIPTION DETAILS

Subscription can be made only as per terms & conditions of the composite Private Placement Memorandum (including Class Supplement) which may be obtained free of cost from the Fund Administrator at mauritius@silverdalegroup.com

DISCLAIMER

The above commentary does not provide a complete analysis of every material fact regarding the market, industry, security, portfolio or the fund. It is not a recommendation to buy or sell any security nor an investment advice. The portfolio holdings, opinions and information may change without notice. The contents of this document, including any narrative does not constitute an offer to sell or a solicitation of any offer to buy the units or shares in Silverdale Fixed Income Fund or Silverdale Bond Fund or Silverdale India Equity Fund or any other Class of Sri Silverdale Opportunities Fund or any of the funds managed or advised by Sri Silverdale Capital Partners or by Silverdale Capital Pte Ltd., and is strictly for information only. Any application for units or shares must be made solely on the basis of the fund's private placement memorandum, class supplements, application form and appendices (together "the PPM"). Past performance is not necessarily a guide to the future performance. Opinions and estimates contained in this document are subject to change without notice, and the actual results would differ from the said opinions and estimates. Please refer to the PPM for Risk Factors. This document is written for the benefit of and being communicated only to expert investors as defined in Securities (Collective Investment Schemes and Closed-end Funds) Regulations 2008, issued under the Securities Act 2005 of Mauritius. The recipient should obtain opinion from independent professional adviser before making any decision based on this document. The NAV performance is computed taking: 1 month = 4 weeks, 3 months = 13 weeks, 6 months = 26 weeks, 9 months = 39 weeks and 12 months = 52 weeks. (1) Initially the portfolio was launched as part of multi-assets fund with quarterly NAV. (2) Indicative. (3) Credit Rating is based on best of the three ratings (S&P/Moodys/Fitch). (4) Country exposure of less than 5%has been clubbed into 'Others'. (†) Sharpe Ratio: Source Bloomberg.

