

ingenious engineering

#### **FUND DESCRIPTION**

Silverdale Bond Fund is a diversified portfolio of primarily investment grade short duration US dollar bonds, actively managed for enhanced returns, using ring-fenced leverage.

#### **FUND ADVANTAGES**

- Quality Assets: Investment Grade (min 75%)
- Short duration (2-3 years)
- No forex risk (US dollars only)
- Enhanced returns, non-recourse leverage
- Quarterly dividend distribution

## **FUND INFORMATION**

Silverdale Fund SP-1 Fund Fund Type Segregated Portfolio Co Cavman Islands Domicile **Fund Currency US** Dollar Inception Date 9 Sep 2010 Weekly NAV Launch Date 4 Oct 2013 Cavman Launch Date 8 May 2015 **NAV Computation** Weekly (Friday) Subscription/Redemption Weekly (Monday) 0.50% p.a.^^ Management Fee Next Quarterly Dividend US\$ 2.00 per share Next Dividend Date 29 Mar 2019 Trailing 12 mth Dividend US\$ 8.00 per share Singapore, Taiwan, Sales Registration UAE, and United Kingdom

## **AT A GLANCE**

Gross Book <sup>6</sup>	US\$ 700	million
Gross Investments	US\$ 428	million
Net Assets	US\$ 153	million
Investment Grade Bonds	79.19	%
Number of Securities	118	
Max single security exposure	3.58	%
Number of Countries	20	
Max single country exposure	23.10	%

#### SHARE CLASS AVAILABLE ISIN

SHARE CLASS	

Silverdale Fund SP1A	KYG8135U1076
Silverdale Fund SP1B	KYG8135U1159
Silverdale Fund SP1C	KYG8135U2066
Silverdale Fund SP1D	KYG8135U2306
Silverdale Fund SP1E	KYG8135U2488
Silverdale Fund SP1F	KYG8135U2553

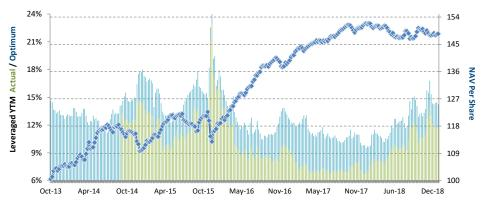


# Silverdale Bond Fund

275th Weekly Factsheet as at 4th January 2019

Silverdale Bond Fund generates enhanced investor returns by clever use of asset-level leverage, while actively managing the portfolio duration. During the week ended 4th January 2019, the Fund NAV appreciated by 0.11% to US\$ 120.91 (previous week: US\$ 120.78), with actual portfolio yield (post-leverage) of 11.75% per annum (previous week: 11.65% p.a.), and average duration of 1.63 years (previous week: 1.65 years)

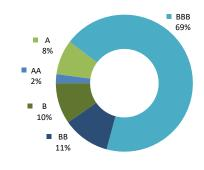
PORTFOLIO DASHBOARD	Growth NAV US\$	148.4862	Ex-Dividend NAV US\$	120.9131
PERFORMANCE (net of fees)		FUND STATISTICS	<b>;</b>	
Year to Date	0.1085 %	Portfolio Yield to Ma	aturity 6.2	25 %
Trailing 1 month	0.2080 %	Leveraged YTM - Act	ual 11.7	75 %
Trailing 3 months	-1.2058 %	Leveraged YTM - Op	timum 14.2	26 %
Trailing 12 months	-2.4417 %	Average Coupon	5.1	l <b>3</b> %
Trailing 3 years	7.99% p.a.	Average Duration	1.6	3 years
Trailing 5 years	7.03% p.a.	Total Dividend Paid	US\$ 27.	57
Since 4 Oct 2013	7.70% p.a.	Sharpe Ratio (3 year	1.9	95

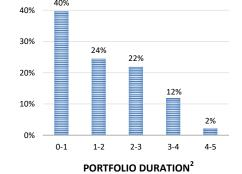


NAV and post-leverage YTM (net of fees)

Period	Oct'13-Dec'13	2014	2015	2016					Oct'18-Dec'18
Dividend	-	-	4.47	7.30	7.80	2.00	2.00	2.00	2.00
Ex-Dividend Price	104.6428	110.3573	112.6058	127.9435	131.6822	128.9304	123.6521	124.7965	120.7822
Return to Investor	4.06%	5.46%	6.09%	20.10%	9.02%	-0.57%	-2.54%	2.54%	-1.61%

### **Investor Return and Dividend Distributions**





RATING PROFILE<sup>1</sup>

## **FUND MANAGER**

## Silverdale Capital Pte Ltd

Regulated by Monetary Authority of Singapore (UEN# 200820921K)

8 Temasek Boulevard, #35-02 Suntec Tower-3, Singapore: 038988, \* Tel: +65 6835 7130 \* Email: ir@silverdalegroup.com













GEOGRAPHICAL EXPOSURE5



ingenious engineering

TOP 10 HOLDINGS <sup>3</sup>	% age
Pttep Treasury 2019	3.58 %
Credit Agricole 2019	3.16 %
Citadel Lp 2023	2.82 %
Seagate Hdd 2022	2.72 %
Braskem Finance 2022	2.53 %
Tewoo Group 2019	2.16 %
Tc Ziraat Bankasi 2019	2.16 %
Qnb Finance Ltd 2021	2.12 %
Vedanta Resources 2021	2.09 %
Dnb Bank Asa 2020	2.08 %

#### **FUND MANAGEMENT DETAILS** THE FUND

#### Silverdale Bond Fund

is the segregated portfolio-1 (SP-1) of Silverdale Fund SPC, a Cayman Islands domiciled mutual fund, registered with Cavman Islands Monetary Authority

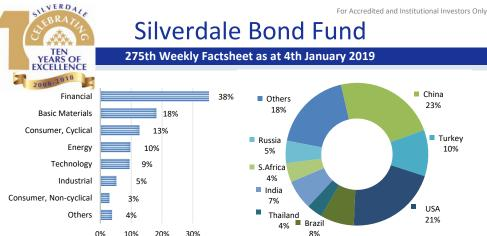
#### **FUND ADMINISTRATOR**

#### Vistra (Mauritius) Limited

Regulated by Financial Services Commission 3rd Floor, 355 NEX, Rue du Savoir, Cybercity Ebene, Mauritius

Tel.: +230 260 7275 Fax: +230 464 3290

Email: spc@silverdalegroup.com



#### SECTORAL EXPOSURE

**PORTFOLIO UPDATE** 

During the week ended 4th January 2019, we sold AT&T (BBB/-/A-) bonds.

The Fund continues to invest and book profit opportunistically for its target duration adjusted returns, details of which shall be shared in the communiques of ensuing weeks.

#### **RISK PROFILE**

NAV Per Share can go up as well as down and any capital invested in the fund may be at risk. The Fund uses leverage and derivatives for hedging or as part of its investment strategy which involve additional costs and risks. For further details, please refer to the Composite PPM.

## **SILVERDALE BOND FUND: Fund Review CY2018**

You are cordially invited to join our CIO, Sanjay Guglani, on live-streaming of Silverdale Bond Fund Review: CY2018 followed by Q&A on Zoom on Wednesday, 16th Jan, 2019; at 4:00 PM (Singapore) / 1:30 PM (India) / 12:00 Noon (Dubai) / 11:00 AM (Riyadh) / 9:00 AM (Zurich) / 8:00 AM (UK)

Please log in at: https://zoom.us/j/6568849194. The meeting ID number is 656-884-9194.

## **HOW TO INVEST**

Please ask your private bank/distributor to subscribe to Silverdale Bond Fund as per terms of the Composite PPM (quoting the relevant ISIN). Should you seek any support, please: Call Fund Administrator at +230 2607 275, or Fund Management Company at +65 6835 7130 or Email: spc@silverdalegroup.com

## **FUND MANAGER**

## Silverdale Capital Pte Ltd

Regulated by Monetary Authority of Singapore (UEN# 200820921K)

8 Temasek Boulevard, #35-02 Suntec Tower-3, Singapore: 038988, \* Tel: +65 6835 7130 \* Email: ir@silverdalegroup.com













#### **RISK FACTORS**

Interest Rate Risk: The increase (fall) in value of fixed income securities with fall (increase) in interest rate. Credit Risk: The ability of the issuer to redeem the bonds (or other securities) on maturity. Liquidity Risk: The ability to sell a bond before its redemption. Counterparty Risk: The risk due to failure of the counterparty dealt with. Country Risk: The investment strategy is subject to the risks relating to the geographical, political, economic and social issues of the country of the Issuer, and to a lesser extent that of United States. Leverage/Derivatives Risk: Disproportionately large change in value of securities due to relatively small change in determinant

#### DISCLAIMER

The above commentary does not provide a complete analysis of every material fact regarding the market, industry, security, portfolio or the fund. It is not a recommendation to buy or sell any security nor an investment advice. The portfolio holdings, opinions and information may change without notice. The contents of this document, including any narrative does not constitute an offer to sell or a solicitation of any offer to buy the units or shares in Silverdale Bond Fund (or Silverdale Fund SP-1), or any other segregated portfolio or Class of Silverdale Fund SPC or any of the funds managed or advised by Silverdale Capital Pte Ltd., and is strictly for information only. Any subscription for units or shares must be made solely on the basis of the fund's private placement memorandum, class supplements, application form and appendices (together "the Composite PPM"). Past performance is not an indicator of future performance. Opinions and estimates contained in this document are subject to change without notice, and the actual results would differ from the said opinions and estimates. The Fund uses/invests in financial derivative instruments. Please refer to the Composite PPM for Risk Factors. This document is written for the benefit of and being communicated only to Accredited Investors or Institutional Investors as defined under the Securities and Futures Act (Cap. 289) of Singapore or any similarly defined investor in any other securities legislation. The recipient should obtain opinion from independent professional adviser before making any decision based on this document. The NAV performance is computed taking: 1 month = 4 weeks, 3 months = 13 weeks, 6 months = 26 weeks, 9 months = 39 weeks, 12 months = 52 weeks, 3 years = 156 weeks and 5 years = 260 weeks. NAV prior to 8 May 2015 is based on NAV of underlying fund (Class E of Sri Silverdale Opportunities Fund). Payment of Dividend results in equivalent amount of drop in the NAV of the Fund. (\*) Assuming to be Business Day. (#) Indicative. (†) Initially launched as multi-assets fund with quarterly NAV. (1), (2), (3), (4) & (5) Based on gross investments into securities. (1) Credit Rating is based on best of the three ratings (S&P/Moodys/Fitch). (4) Sector exposure of less than 5% has been clubbed as 'Others'. (5) Country exposure of less than 3.5% has been clubbed as 'Others'. (6) Gross Book is aggregation of Gross Investments and Loans (net of cash). (^^) Based on Gross Assets. Ranking source: Bloomberg's special report on Asia's Hedge Fund dated June 26, 2015; category: Multi Strategy. (++) Sharpe Ratio: Source Bloomberg.