

ingenious engineering

FUND DESCRIPTION

Silverdale Bond Fund is a diversified portfolio of primarily investment grade short duration US dollar bonds, actively managed for enhanced returns, using ring-fenced leverage.

FUND ADVANTAGES

- Quality Assets: Investment Grade (min 75%)
- Short duration (2-3 years)
- No forex risk (US dollars only)
- Enhanced returns, non-recourse leverage
- Quarterly dividend distribution

FUND INFORMATION

Silverdale Fund SP-1 Fund Fund Type Segregated Portfolio Co Cavman Islands Domicile **Fund Currency US** Dollar Inception Date 9 Sep 2010 Weekly NAV Launch Date 4 Oct 2013 Cavman Launch Date 8 May 2015 **NAV Computation** Weekly (Friday) Subscription/Redemption Weekly (Monday) 0.50% p.a.^^ Management Fee Next Quarterly Dividend US\$ 2.00 per share Next Dividend Date 28 Dec 2018 US\$ 8.00 per share Trailing 12 mth Dividend Sales Registration Singapore, Taiwan, UAE, and United Kingdom

AT A GLANCE

Gross Assets	US\$ 431	million
Net Assets	US\$ 153	million
Investment Grade Bonds	77.80	%
Number of Securities	118	
Max single security exposure	3.40	%
Number of Countries	20	
Max single country exposure	23.27	%

SHARE CLASS AVAILABLE

•					•	 	
SH	ΔF	RF I	CLA	SS			ISIN

Silverdale Fund SP1A	KYG8135U1076
Silverdale Fund SP1B	KYG8135U1159
Silverdale Fund SP1C	KYG8135U2066
Silverdale Fund SP1D	KYG8135U2306
Silverdale Fund SP1E	KYG8135U2488
Silverdale Fund SP1F	KYG8135U2553

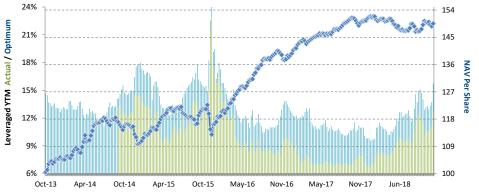


Silverdale Bond Fund

Weekly Factsheet as at 9th November 2018

Silverdale Bond Fund generates enhanced investor returns by clever use of asset-level leverage, while actively managing the portfolio duration. During the long-week ended 9th November 2018, the Fund NAV appreciated by 0.73% to 123.98 (previous week: US\$ 123.09), with actual portfolio yield (post-leverage) of 12.63% per annum (previous week: 11.16% p.a.), and average duration of 1.76 years (previous week: 1.78 years).

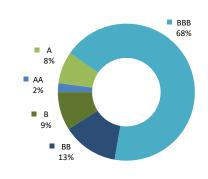
PORTFOLIO DASHBOARD	Growth NAV US	149.5522	Ex-Dividend NAV US\$	123.9791
PERFORMANCE (net of fees)		FUND STATISTICS	1	
Year to Date	-1.2933 %	Portfolio Yield to Ma	turity 6.	37 %
Trailing 1 month	-0.2513 %	Leveraged YTM - Act	ual 12.	63 %
Trailing 3 months	0.7315 %	Leveraged YTM - Opt	timum 15.	73 %
Trailing 12 months	-0.0819 %	Average Coupon	5.	12 %
Trailing 3 years	7.37% p.a.	Average Duration	1.	76 years
Trailing 5 years	7.56% p.a.	Total Dividend Paid	US\$ 25	.57
Since 4 Oct 2013	8.09% p.a.	Sharpe Ratio (3 year) ** 1.	37



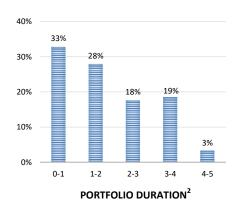
NAV and post-leverage YTM (net of fees)

Period	Oct'13-Dec'13	2014	2015	2016	2017			Apr'18-Jun'18	Jul'18-Sep'18
Dividend	-	-	4.47	7.30	7.80	2.00	2.00	2.00	2.00
Ex-Dividend Price	104.6428	110.3573	112.6058	127.9435	131.6822	131.6822	128.9304	123.6521	124.7965
Return to Investor	4.06%	5.46%	6.09%	20.10%	9.02%	0.47%	-0.57%	-2.54%	2.54%

Investor Return and Dividend Distributions







FUND MANAGER

Silverdale Capital Pte Ltd

Regulated by Monetary Authority of Singapore (UEN# 200820921K)

8 Temasek Boulevard, #35-02 Suntec Tower-3, Singapore: 038988, • Tel: +65 6835 7130 • Email: ir@silverdalegroup.com















ingenious engineering

TOP 10 HOLDINGS ³	% a	ge
Pttep Treasury 2019	3.40	%
Seagate Hdd 2022	2.71	%
Credit Agricole 2019	2.57	%
Braskem Finance 2022	2.48	%
Vedanta Resources 2021	2.22	%
Tewoo Group 2019	2.20	%
Tc Ziraat Bankasi 2019	2.17	%
Gerdau Trade Inc 2023	2.15	%
Qnb Finance Ltd 2021	2.12	%
Prospect Capital 2023	1.93	%

FUND MANAGEMENT DETAILS THE FUND

Silverdale Bond Fund

is the segregated portfolio-1 (SP-1) of Silverdale Fund SPC,a Cayman Islands domiciled mutual fund, registered with Cayman Islands Monetary Authority

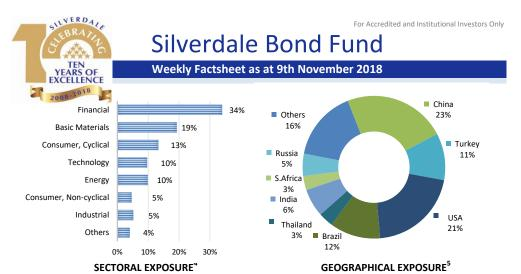
FUND ADMINISTRATOR

Vistra (Mauritius) Limited

Regulated by Financial Services Commission 3rd Floor, 355 NEX, Rue du Savoir, Cybercity Ebene, Mauritius

Tel.: +230 260 7275 Fax: +230 464 3290

Email: spc@silverdalegroup.com



PORTFOLIO UPDATE

During the week ended 9 Nov 2018, we sold Embraer (BBB/Ba1/BBB-) bonds while we purchased Lukoil (BBB/Baa3/BBB+), PT Indonesia Asahan Aluminium (-/Baa2/BBB-), and Turkiye Halk Bankasi (-/B2/B+) bonds.

Lukoil (Market Cap: US\$ 56.6bn) is one of the world's largest publicly traded vertically integrated energy company with proven reserves of 16bn BOE which translates to about 20 years of reserve life. It produces 2.3mn BOE per day. It owns and operates four refineries in Russia and three outside Russia. As of June 2018, it reported gross debt of US\$ 8.6bn as against cash of US\$ 5.9bn and TTM EBITDA of US\$ 16.3bn. It reported net debt to EBITDA at 0.2x and interest coverage ratio at 42x

PT Indonesia Asahan Aluminium (Inalum) is 100% owned by the Government of Indonesia. It is second-largest aluminum producer in Southeast Asia's. It holds 65% stakes in PT Aneka Tambang (Gold, Ferronickel), PT Bukit Asam (coal) and PT Timah (tin) and 9.4% stake in PT Freeport (Copper). It recently raised funds to finance acquisition of stake to 51.2% in PT Freeport. As of June 2018, it reported TTM EBITDA of US\$ 1bn, gross debt of US\$ 1.1bn (net cash of US\$ 0.6bn) resulting in gross leverage of 1.1x and interest coverage ratio of 9.3x.

Turkiye Halk Bankasi (Mkt Cap: US\$ 1.6bn) is a Turkish bank majority owned by Turkish Government (51.1% equity stake). As of September 2018, it had total assets worth US\$ 65.3bn. It reported Net Interest Margin at 2.9% and Non-Performing Loans (NPL) at 2.7% with NPL coverage of 78.7%. It reported capital adequacy ratio at 14.9% with Tier-I ratio at 11.4%

RISK PROFILE

NAV Per Share can go up as well as down and any capital invested in the fund may be at risk. The Fund uses leverage and derivatives for hedging or as part of its investment strategy which involve additional costs and risks. For further details, please refer to the Composite PPM.

HOW TO INVEST

Please ask your private bank/distributor to subscribe to Silverdale Bond Fund as per terms of the Composite PPM (quoting the relevant ISIN).

Should you seek any support, please: Call Fund Administrator at +230 2607 275, or Fund Management Company at +65 6835 7130

or Email: spc@silverdalegroup.com

FUND MANAGER

Silverdale Capital Pte Ltd

Regulated by Monetary Authority of Singapore (UEN# 200820921K)

8 Temasek Boulevard, #35-02 Suntec Tower-3, Singapore: 038988, Tel: +65 6835 7130 Email: ir@silverdalegroup.com













RISK FACTORS

Interest Rate Risk: The increase (fall) in value of fixed income securities with fall (increase) in interest rate. Credit Risk: The ability of the issuer to redeem the bonds (or other securities) on maturity. Liquidity Risk: The ability to sell a bond before its redemption. Counterparty Risk: The risk due to failure of the counterparty dealt with. Country Risk: The investment strategy is subject to the risks relating to the geographical, political, economic and social issues of the country of the Issuer, and to a lesser extent that of United States. Leverage/Derivatives Risk: Disproportionately large change in value of securities due to relatively small change in determinant.

DISCLAIMER

The above commentary does not provide a complete analysis of every material fact regarding the market, industry, security, portfolio or the fund. It is not a recommendation to buy or sell any security nor an investment advice. The portfolio holdings, opinions and information may change without notice. The contents of this document, including any narrative does not constitute an offer to sell or a solicitation of any offer to buy the units or shares in Silverdale Bund Fund (or Silverdale Fund SP-1), or any other segregated portfolio or Class of Silverdale Fund SPC or any of the funds managed or advised by Silverdale Capital Pte Ltd., and is strictly for information only. Any subscription for units or shares must be made solely on the basis of the fund's private placement memorandum, class supplements, application form and appendicuse (together "the Composite PPM"). Past performance is not an indicator of future performance. Opinions and estimates contained in this document are subject to change without notice, and the actual results would differ from the said opinions and estimates. The Fund uses/invests in financial derivative instruments. Please refer to the Composite PPM for Risk Factors. This document is written for the benefit of and being communicated only to Accredited Investors or Institutional Investors as defined under the Securities and Futures Act (Cap. 289) of Singapore or any similarly defined investor in any other securities legislation. The recipient should obtain opinion from independent professional adviser before making any decision based on this document. The NAV performance is computed taking: 1 months = 40 weeks, 3 weeks, 3 weeks, 3 years = 156 weeks and 5 years = 260 weeks. NAV prior to 8 May 2015 is based on NAV of underlying fund (Class E of Sri Silverdale Opportunities Fund). Payment of Dividend results in equivalent amount of drop in the NAV of the Fund. (*) Assuming to be Business Day. (#) Indicative. (†) Initially launched as multi-assets fund with quarterly NAV. (1), (2), (3), (4) &