

ingenious engineering

FUND DESCRIPTION

Silverdale Bond Fund is a diversified portfolio of primarily investment grade short duration US dollar bonds, actively managed for enhanced returns, using ring-fenced leverage.

FUND ADVANTAGES

- Quality Assets: Investment Grade (min 75%)
- Short duration (2-3 years)
- No forex risk (US dollars only)
- Enhanced returns, non-recourse leverage
- Quarterly dividend distribution

FUND INFORMATION

Silverdale Fund SP-1 Fund Fund Type Segregated Portfolio Co Cavman Islands Domicile **Fund Currency US** Dollar Inception Date 9 Sep 2010 Weekly NAV Launch Date 1 Oct 2013 Cavman Launch Date 8 May 2015 **NAV Computation** Weekly (Friday) Subscription/Redemption Weekly (Monday) 0.50% p.a.^^ Management Fee Next Quarterly Dividend US\$ 2.00 per share Next Dividend Date 28 Dec 2018 US\$ 8.00 per share Trailing 12 mth Dividend Singapore, Taiwan. Sales Registration United Kingdom, Hong Kong & UAE.

AT A GLANCE

Gross Assets	US\$ 411	million
Net Assets	US\$ 151	million
Investment Grade Bonds	78.35	%
Number of Securities	114	
Max single security exposure	3.55	%
Number of Countries	20	
Max single country exposure	24.58	%

SHARE CLASS AVAILABLE

SHARE (CLASS	ISIN

Silverdale Fund SP1A	KYG8135U1076
Silverdale Fund SP1B	KYG8135U1159
Silverdale Fund SP1C	KYG8135U2066
Silverdale Fund SP1D	KYG8135U2306
Silverdale Fund SP1E	KYG8135U2488
Silverdale Fund SP1F	KYG8135U2553

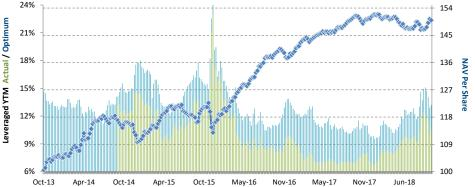


Silverdale Bond Fund

Weekly Factsheet as at 5th October 2018

Silverdale Bond Fund generates enhanced investor returns by clever use of asset-level leverage, while actively managing the portfolio duration. During the week ended 5th October 2018, the Fund NAV declined by 0.31% to 124.41 (previous week: US\$ 124.80), with actual portfolio yield (post-leverage) of 10.55% per annum (previous week: 10.07% p.a.), and average duration of 1.82 years (previous week: 1.81 years).

PORTFOLIO DASHBOARD	Growth NAV US\$	149.9864	Ex-Dividend NAV US\$	124.4133
PERFORMANCE (net of fees)		FUND STATISTIC	CS	
Year to Date	-0.9636 %	Portfolio Yield to N	Naturity	5.70 %
Trailing 1 month	2.2713 %	Leveraged YTM - A	ctual 1	0.55 %
Trailing 3 months	2.1517 %	Leveraged YTM - C	ptimum 1	3.17 %
Trailing 6 months	-0.5325 %	Average Coupon		5.10 %
Trailing 12 months	-0.8501 %	Average Duration		1.82 years
Trailing 3 years	8.12% p.a.	Total Dividend Paid	d US\$	25.57
Trailing 5 years	8.17% p.a.	Sharpe Ratio (3 ye	ar) ^{††}	1.68
24%				+ 154



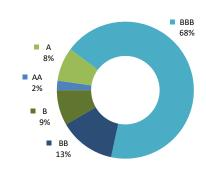
NAV and post-leverage YTM (net of fees)

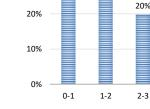
Period	Oct'13-Dec'13	2014	2015	2016			Jan'18-Mar'18		Jul'18-Sep'18
Dividend	-	-	4.47	7.30	7.80	2.00	2.00	2.00	2.00
Ex-Dividend Price	104.6428	110.3573	112.6058	127.9435	131.6822	131.6822	128.9304	123.6521	124.7965
Return to Investor	4.06%	5.46%	C 000/	20.10%	9.02%	0.47%	-0.57%	-2.54%	5

Investor Return and Dividend Distributions

40%

30%





32%

25%

RATING PROFILE¹

PORTFOLIO DURATION²

18%

FUND MANAGER

Silverdale Capital Pte Ltd

Regulated by Monetary Authority of Singapore (UEN# 200820921K)

8 Temasek Boulevard, #35-02 Suntec Tower-3, Singapore: 038988, • Tel: +65 6835 7130 • Email: ir@silverdalegroup.com













5%

4-5



ingenious engineering

TOP 10 HOLDINGS ³	% age
Pttep Treasury 2019	3.55 %
Seagate Hdd 2022	2.77 %
Credit Agricole 2019	2.68 %
Tewoo Group 2019	2.35 %
Vedanta Resources 2021	2.32 %
Gerdau Trade Inc 2023	2.30 %
Qnb Finance Ltd 2021	2.22 %
Braskem Finance 2021	2.06 %
Huarong Finance 2022	2.01 %
Turkiye Garanti 2019	1.97 %

FUND MANAGEMENT DETAILS THE FUND

Silverdale Bond Fund

is the segregated portfolio-1 (SP-1) of Silverdale Fund SPC,a Cayman Islands domiciled mutual fund, registered with Cayman Islands Monetary Authority

FUND ADMINISTRATOR

Vistra (Mauritius) Limited

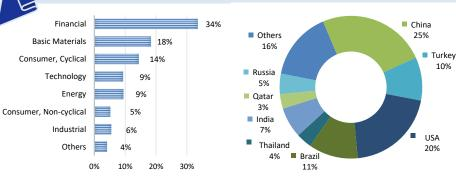
Regulated by Financial Services Commission 3rd Floor, 355 NEX, Rue du Savoir, Cybercity Ebene, Mauritius

Tel.: +230 260 7275 Fax: +230 464 3290

Email: spc@silverdalegroup.com

Silverdale Bond Fund

Weekly Factsheet as at 5th October 2018



SECTORAL EXPOSURE⁴

GEOGRAPHICAL EXPOSURE⁵

PORTFOLIO UPDATE

During the week ended 5 Oct 2018, we sold Anadolu Efes (BBB-/Ba2/-), Gerdau (BBB-/-/BBB-) and QNB Finansbank (-/Ba3/BB-) bonds; while we purchased Citadel (BBB/-/-), Huarong (-/Baa1/A-), and Samvardhana (BB+/-/BBB-) bonds. We received proceeds from maturity of Coca Cola Icecek (-/-/BBB-) bonds.

Citadel founded by Kenneth Griffin in 1990, is a global hedge fund manager which manages US\$ 30.1bn of Investment Capital on behalf of the Citadel Funds. It employees over 1,600 personnels, including over 825 investment professionals. For trailing 12 months ending June 2018 it reported hedge fund net income (HFNI, similar to EBITDA) of US\$ 887mn (2017: US\$ 745mn, 2016: US\$ 250mn, & 2015: US\$ 669mn) and net debt to HFNI of 0.5x.

China Huarong Asset Management (Mkt Cap: US\$ 6.9bn) is the largest financial asset management company in China with total assets of US\$ 270bn across (i) Distressed Assets Management (50%), (ii) Financial Services (30%), and (iii) Asset Management & Investments (20%). Chinese Government through Ministry of Finance is the largest shareholder with 63.36% stake.

Samvardhana Motherson Automotive (SMRPBV) is a Netherlands-based Tier-1 supplier of interior and rear-view vision systems and interior & exterior plastic modules including door trims, cockpits and bumpers. It has production facilities in 23 countries and employs over 30,000 employees. As of June 2018, it reported TTM EBITDA of US\$ 440mn, net debt of US\$ 890mn, net leverage of 2x and interest coverage ratio of 7x. SMRPBV is a joint venture between Motherson Sumi (NSE:MOTHERSUMI, mkt cap US\$ 6.4bn) and Samvardhana Motherson owned by Sehgal family.

RISK PROFILE

NAV Per Share can go up as well as down and any capital invested in the fund may be at risk. The Fund uses leverage and derivatives for hedging or as part of its investment strategy which involve additional costs and risks. For further details, please refer to the Composite PPM.

SILVERDALE BOND FUND: Fund Review Q3, 2018

You are cordially invited to join our CIO, Sanjay Guglani on live-streaming of Silverdale Bond Fund Review: Q3, 2018 followed by Q&A on Zoom on Tuesday, 16th Oct, 2018: at 4:00 PM (Singapore) / 1:30 PM (India) / 12 Noon (Dubai) / 11:00 AM (Riyadh) / 10:00 AM (Zurich) / 9:00 AM (UK)

Please log in at: https://zoom.us/j/6096544912. The meeting ID number is 609-654-4912.

HOW TO INVEST

Please ask your private bank/distributor to subscribe to Silverdale Bond Fund as per terms of the Composite PPM (quoting the relevant ISIN).

Should you seek any support, please: Call Fund Administrator at +230 2607 275, or Fund Management Company at +65 6835 7130

or Email: spc@silverdalegroup.com

FUND MANAGER

Silverdale Capital Pte Ltd

Regulated by Monetary Authority of Singapore (UEN# 200820921K)

8 Temasek Boulevard, #35-02 Suntec Tower-3, Singapore: 038988, * Tel: +65 6835 7130 * Email: ir@silverdalegroup.com













RISK FACTORS

Interest Rate Risk: The increase (fall) in value of fixed income securities with fall (increase) in interest rate. Credit Risk: The ability of the issuer to redeem the bonds (or other securities) on maturity. Liquidity Risk: The ability to sell a bond before its redemption. Counterparty Risk: The risk due to failure of the counterparty dealt with. Country Risk: The investment strategy is subject to the risks relating to the geographical, political, economic and social issues of the country of the Issuer, and to a lesser extent that of United States. Leverage/Derivatives Risk: Disproportionately large change in value of securities due to relatively small change in determinant.

DISCLAIMER

The above commentary does not provide a complete analysis of every material fact regarding the market, industry, security, portfolio or the fund. It is not a recommendation to buy or sell any security nor an investment advice. The portfolio holdings, opinions and information may change without notice. The contents of this document, including any narrative does not constitute an offer to sell or a solicitation of any offer to buy the units or shares in Silverdale Bund Fund (or Silverdale Fund SPC), or any of the funds managed or advised by Silverdale Capital Pte Ltd., and is strictly for information only. Any subscription for units or shares must be made solely on the basis of the fund's private placement memorandum, class supplements, application form and appendicts (together "the Composite PPM"). Past performance is not an indicator of future performance. Opinions and estimates contained in this document are subject to change without notice, and the actual results would differ from the said opinions and estimates. The Fund uses/invests in financial derivative instruments. Please refer to the Composite PPM for Risk Factors. This document is written for the benefit of and being communicated only to Accredited Investors or Institutional Investors as defined under the Securities and Futures Act (Cap. 289) of Singapore or any similarly defined investor in any other securities legislation. The recipient should obtain opinion from independent professional adviser before making any decision based on this document. The NAV performance is computed taking: 1 month = 4 weeks, 3 months = 13 weeks, 6 months = 26 weeks, 9 months = 39 weeks, 12 months = 52 weeks, 3 years = 156 weeks and 5 years = 260 weeks. NAV prior to 8 May 2015 is based on NAV of underlying fund (Class E of Sri Silverdale Opportunities Fund). Payment of Dividend results in equivalent amount of drop in the NAV of the Fund. (*) Assuming to be Business Day. (#) Indicative. (†) Initially launched as multi-assets fund with quarterly NAV. (1), (2), (3), (4) & (5