# Silverdäle

#### **Fund Description**

Silverdale Fixed Income Fund is a diversified portfolio of primarily Asian investment grade US dollar bonds that is actively managed for consistent returns with minimal risks.

#### **Investor Benefits**

Active management with real time response, capitalizing on opportunistic investments, and employing prudent risk management systems. It yields quarterly distribution, with re-investment option.

#### Fund Information

Fund	Silverdale Fixed Income Fund
ISIN	MU0308S00058
Swiss Valor No.	22123988
Bloomberg Code	SILV009 MP Equity
Inception Date <sup>†</sup>	9 Sep 2010
Launch Date	19 Aug 2013
Previous Dividend Date	26 June 2015 (3% pro rata)
Next Dividend Date	25 Sep 2015 (3% pro rata) <sup>#</sup>

#### **Subscription Details**

Minimum Subscription	US\$ 100,000
NAV Computation	Weekly
Subscription	Weekly
Redemption	Weekly
Dividend Distribution	Quarterly
Management Fee	0.75% p.a.

#### **Fund Management Details**

#### THE FUND

Share Class-J of Sri Silverdale Opportunities Fund, a Mauritius based umbrella fund, authorised and regulated by Financial Services Commission.

#### INVESTMENT MANAGER

Sri Silverdale Capital Partners Authorised & Regulated by Financial Services Commission

#### INVESTMENT ADVISOR

Silverdale Capital Pte Ltd Monetary Authority of Singapore Registered Fund Manager

#### Custodian

Standard Chartered Bank

#### **Fund Administrator**

Orangefield (Mauritius) Limited 355 NeXTeracom Tower 1, Cybercity, Ebene, Mauritius Tel.: +230 464 7275 Fax: +230 464 3290 Email: mauritius@silverdalegroup.com

For subscription & information, please

Email: mauritius@silverdalegroup.com

Or, Call: +65 6835 7130

## DISCLAIMER

# Lukoil 2018 bonds. Lukoil (Mkt Cap: US\$ 37bn) is world's largest private owner of proven hydrocarbon reserves of ~17.6bn boe. It produced ~2.4mn boe/day in 2014 (~2% of global and ~16% of Russian oil production). As at 31st Mar'15, it reported ~0.16x debt/equity, ~0.83x Debt/EBITDA, and ~24x EBITDA to interest coverage. It reported ~US\$ 13.4bn debt against EBITDA of ~US\$ 16bn.

#### Subscription Details

**Portfolio Update** 

Subscription can be made only as per terms & conditions of the composite Private Placement Memorandum (including Class Supplement) which may be obtained free of cost from the Fund Administrator at mauritius@silverdalegroup.com

The above commentry does not provide a complete analysis of every material fact regarding the market, industry, security, portfolio or the fund. It is not a recommendation to buy or sell any security nor an investment advice. The portfolio holdings, opinions and information may change without notice. The contents of this document, including any narrative does not constitute an offer to sell or a solicitation of any offer to buy the units or shares in Silverdale Fixed Income Fund or Silverdale Bond Fund or Silverdale India Equity Fund or any other Class of Sri Silverdale Opportunities Fund or any of the fund's private placement memorandum, class supplements, application form and appendices (together "the PPM"). Past performance is not necessarily a guide to the future performance. Opinions and estimates contained in this document are subject to change without notice, and the actual results would differ from the said opinions and estimates. Please refer to the PPM for Risk Factors. This document is written for the benefit of and being communicated only to expert investors as defined in Securities (Collective Investment Schemes and Closed-end Funds) Regulations 2008, issued under the Securities Act 2005 of Mauritius. The recipient should obtain opinion from independent professional advises before making any decision based on this document. The NAV performance is computed taking: 1 month = 4 weeks, 3 months = 13 weeks, 6 months = 26 weeks, 9 months = 39 weeks and 12 months = 52 weeks. (†) Initially the portfolio was launched as part of multi-assets fund with quarterly NAV. (#) Indicative. (1) Country exposure of less than 5% and cash-on-hand has been clubbed into 'Others'.




### Silverdale Fixed Income Fund

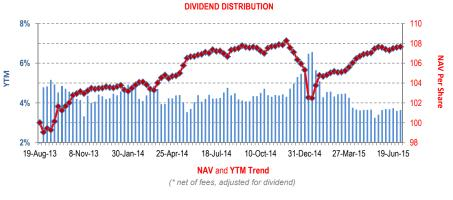
Communique as at 3rd July 2015

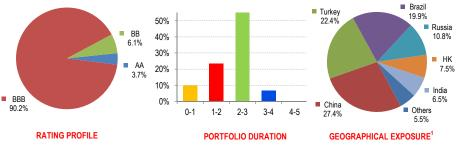
#### OVERVIEW

Silverdale Fixed Income Fund is actively managed for stable returns and quarterly distributions; the portfolio duration is kept low to manage interest rate risks and credit risks. During the week ended 3rd July 2015, the Fund NAV appreciated by 0.07% to US\$ 101.91 (previous week: US\$ 101.84), with portfolio yield of 3.65% per annum (previous week: 3.59% p.a.), and average duration of 2.17 years (previous week: 2.13 years).

Portfolio Dashboard		Growth NAV US\$	107.6512	Ex-Dividend NAV US\$	101.9136
Performance (not an	nualised) *	Fund Statistics		Top Holdings	
Previous 1 week	0.0678 %	Yield to Maturity	3.65 %	Yuexiu Property	7.25 %
Trailing 1 month	0.2471 %	Effective Duration	2.17 years	Ae Rotor Holding	6.50 %
Trailing 3 months	1.5409 %	Average Maturity	2.34 years	Wanda Properties	6.49 %
Trailing 6 months	2.2277 %	Average Coupon	4.78 %	Li & Fung Ltd	5.67 %
Trailing 9 months	0.1038 %	Last Dividend Paid	US\$ 0.7695	Poly Real Estate	5.65 %
Trailing 12 months	0.6073 %	Total Dividend Paid	US\$ 5.7376	Lukoil Intl Finance Bv	5.21 %
(*) net of fees, adjust	ed for dividends			Turkiye Halk Bankasi	4.71 %







During the week ended 3rd July 2015, Silverdale Fixed Income Fund sold Electrobras 2015 bonds and purchased